


## **IRWP Stakeholders**

- > Agriculture
- > Business
- > Conservation
- > Construction
- > Government
- Technical, Research & Education





# "Three Pillars"

People
The Economy
The Environment









# 10 Year Anniversary



December 2005

65 individual stakeholders meet, create bylaws for non-profit, recruit board members

May 2006

Receive non-profit 501(c)3 status

Establish Board, Members & Committees

2007-2009 Hire director, operate home office

2010-2012 Move to Center for Non-Profits

Feasibility Study for Conservation Property

Watershed Sanctuary

































































































To when the



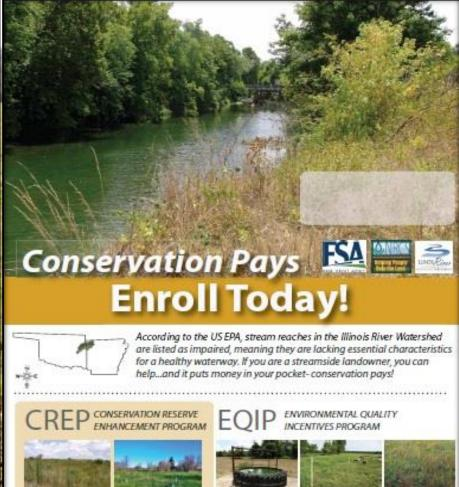
# Watershed Protection Tools WATERSHED PARTNERS



## 8 Tools:

- 1. Watershed Planning
- 2. Land Conservation
- 3. Riparian Buffers
- 4. Site Design Low Impact
- 5. Erosion and Sediment Control
- 6. Stormwater Management
- 7. Septic System Maintenance
- 8. Watershed Stewardship





#### Benefits include

- Annual rental payments
- Sign on bonus of \$500/acre
- Native plantings to restore habitat (BMP's)







#### Benefits include

-incentives for prescribed grazing, forage and blomass planting, forage harvest management, alternative watering sources and fencing

#### Contact Your FSA

Benton County FSA: Stave Carter Washington County FSA: Ted Collins 2898 Point Circle Fayetteville, AR 72704 (479) 521-4520

#### Contact Your NRCS

Washington County NRCS: Rhonda Foster (479) 521-4520 ext 3

Benton County NRCS: Mike Whitts (479) 273-2622 axt 106

#### Contact IRWP

Becky Roark (479) 215-6623 beckyroarkeirwp.org www.irwp.org

THE THE PERSON OF STREET AND POSSIBLE WAS TRANSPORTED TO THE PERSON OF THE PERSON OF THE PERSON.












## **20,000+** Trees Planted in the Illinois River Watershed! 2008-2014

























Partner Funding

2008 \$432,845

2009 \$599,539

2010 \$620,665

2011 \$641,112

2012 \$1,057,347

2013 \$1,064,340

**2014 \$1,133,119** 

**TOTAL** \$6,104,223

In-Kind Match Generated by people hours:

2008-2014 \$2,675,710





## **Watershed Stewardship**

2014 Hours 35,533

2014 People: 41,080

Value: \$746,188

2013 Hours: 25,668

2013 People: 21,212

2008-2014

\$2,675,710

**Total Education Outreach** 





### Digital Outreach Recap YTD July 2015



19,687 Pageviews 5,349 Unique Visitors 02:26 Avg Time

Email 6,669 Subscribers



**Monthly** 

43 Campaigns 14,759 Avg. Emails 19% Open Rate







Facebook 11,903 Likes



**Monthly** 

50,000 Impressions per month

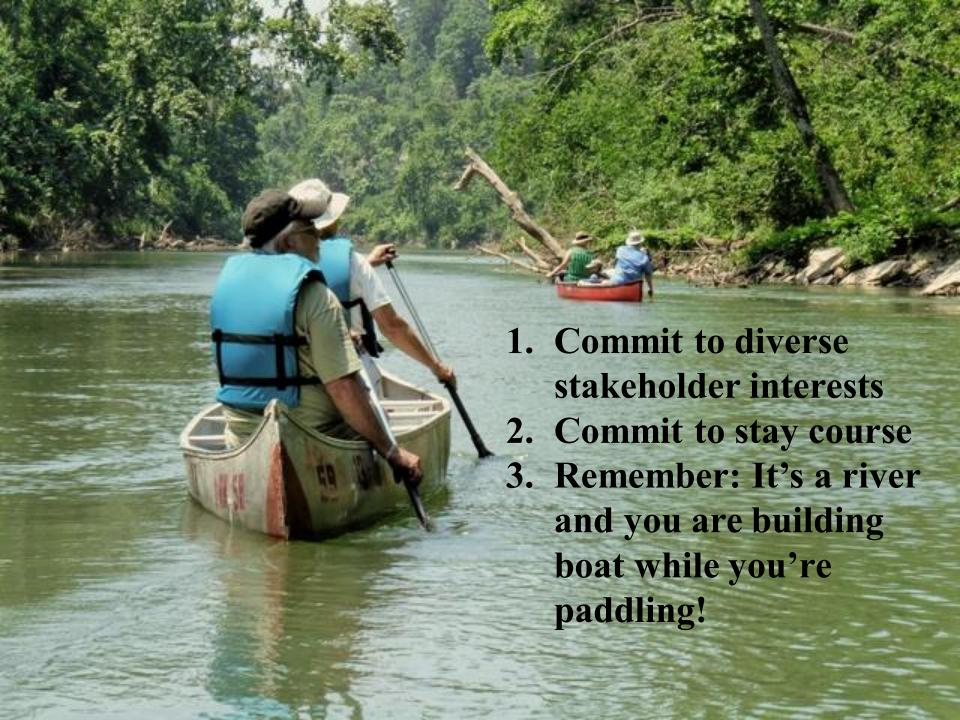
18,200 Avg Monthly Reach

**YTD** 

539,000 Impressions









**Progress** with a Positive, **Pro-active** Approach...

